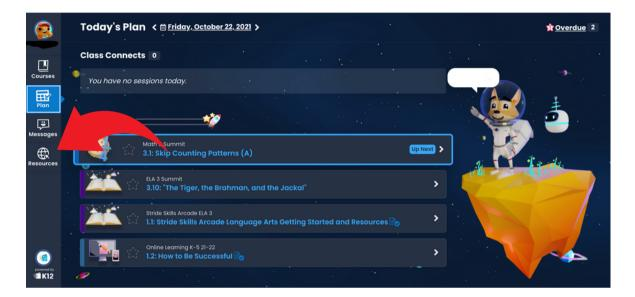
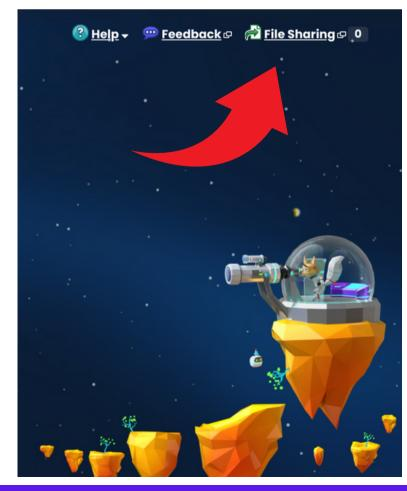
HOW TO FILE SHARE

1.RESOURCE TAB

Click on the Resource tab on the left hand side of your students Home Page.





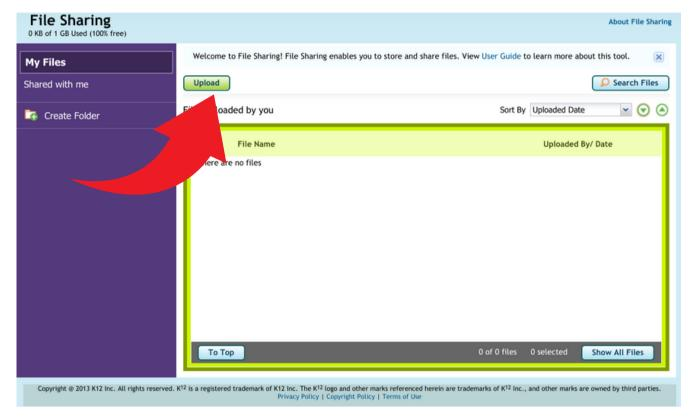
2. FILE SHARE TAB

The File Share button is at the top right hand corner of



3. ATTACH ASSIGNMENT

1.Click on the Upload button 2. Choose a file to share



3. You can add another file or click the share button.



